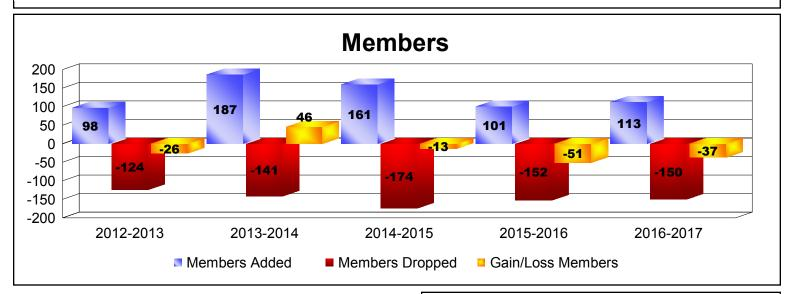
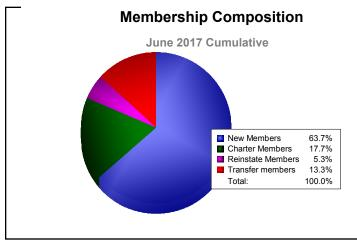
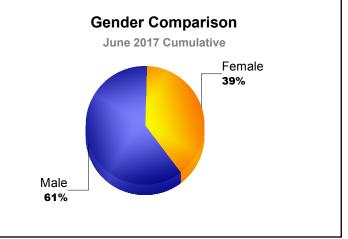
Year	New Clubs	Dropped Clubs	Gain/ Loss Clubs	New Members	Charter Members	Reinstate Members	Transfer Members	Total Member Added	Total Members Dropped	Gain/ Loss Members
2012-2013	0	-1	-1	93	1	0	4	98	-124	-26
2013-2014	2	-1	1	106	67	4	10	187	-141	46
2014-2015	0	-3	-3	129	0	9	23	161	-174	-13
2015-2016	0	-1	-1	92	0	6	3	101	-152	-51
2016-2017	1	-2	-1	72	20	6	15	113	-150	-37
Average	1	-2	-1	98	18	5	11	132	-148	-16
2 1 0 -1 -2 -3	0	-1	2		_0	-3	0	-1	-2 -1	
-3	2012-2013		2013-2014		2014-2015		2015-2016		2016-2017	
			New Clubs		Dropped	Clubs 🧧 Ga	ain/Loss Clu	bs		







MBR0065